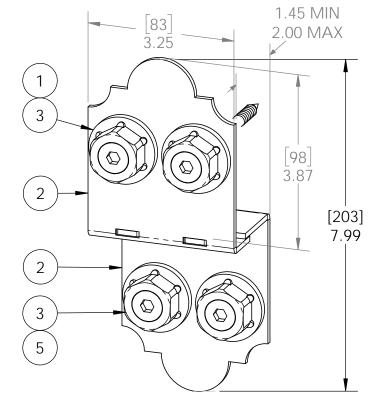


Weight: 1.26 LBS Scale: 1:2.5 Last updated: 10/10/2016

Product & Packaging Specs 4" Post to Beam (P2B-LS-4)

Item #: 56675

ITEM NO.	QTY.	PART NUMBER	DESCRIPTION
2	1	56675-12	Plate, 4" Post to Beam Laredo Sunset (P2B-LS-4)
2	1	56675-11	Ledge, 4" Post to Beam Laredo Sunset (P2B-LS-4)
3	0.4	56621	1 1/2" Hex Cap Nut (HCN)
4	0.08	56627	OWT Timber Screw 3-3/4"
5	0.08	56625	OWT Timber Screw 1-3/4"




kit includes 2 assemblies

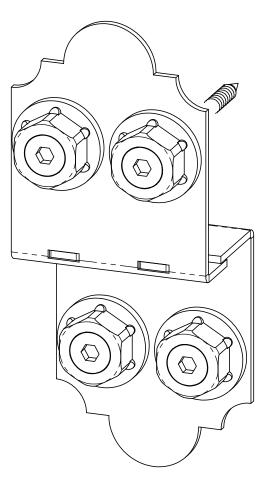
V2.00 - Installation Instructions, Specifications and Project Plans are effective 10/10/2016 . This information is updated periodically and should not be relied upon after 2 years from 10/10/2016 . Please visit OZCOBP.com to get current information.



Product & Packaging Specs 4" Post to Beam (P2B-LS-4)

Item #: 56675





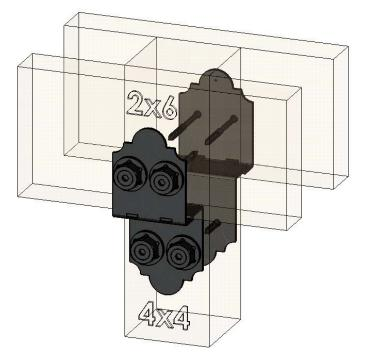
Weight: 1.26 LBS Scale: 1:1.5 Last updated: 10/10/2016

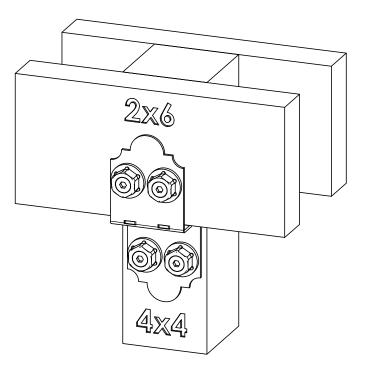
V2.00 - Installation Instructions, Specifications and Project Plans are effective 10/10/2016 . This information is updated periodically and should not be relied upon after 2 years from 10/10/2016 . Please visit OZCOBP.com to get current information.



Product & Packaging Specs 4" Post to Beam

Item #: Typical Installation & Basic Assembly





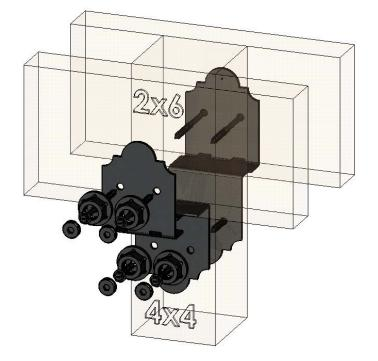
Weight: LBS Scale: 1:4 Last updated: 10/10/2016

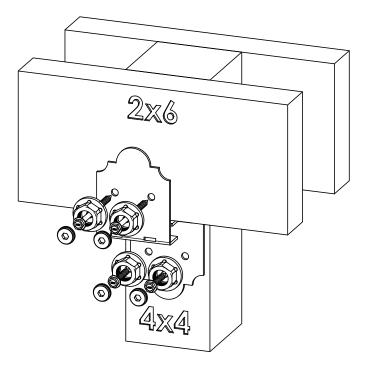
V2.00 - Installation Instructions, Specifications and Project Plans are effective 10/10/2016 . This information is updated periodically and should not be relied upon after 2 years from 10/10/2016 . Please visit OZCOBP.com to get current information.



Product & Packaging Specs 4" Post to Beam

Item #: Typical Installation & Basic Assembly



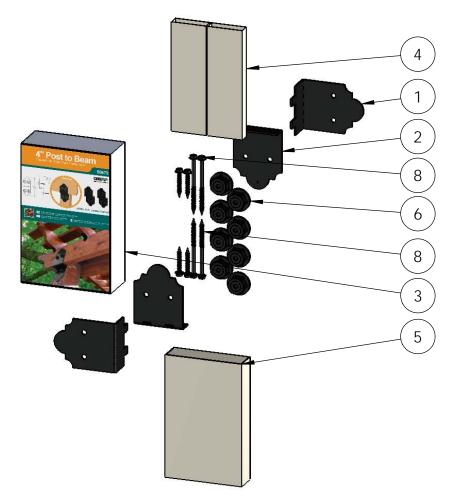


Weight: LBS Scale: 1:4 Last updated: 10/10/2016

V2.00 - Installation Instructions, Specifications and Project Plans are effective 10/10/2016 . This information is updated periodically and should not be relied upon after 2 years from 10/10/2016 . Please visit OZCOBP.com to get current information.



Product & Packaging Specs 56675 Packing Item #: Box packing



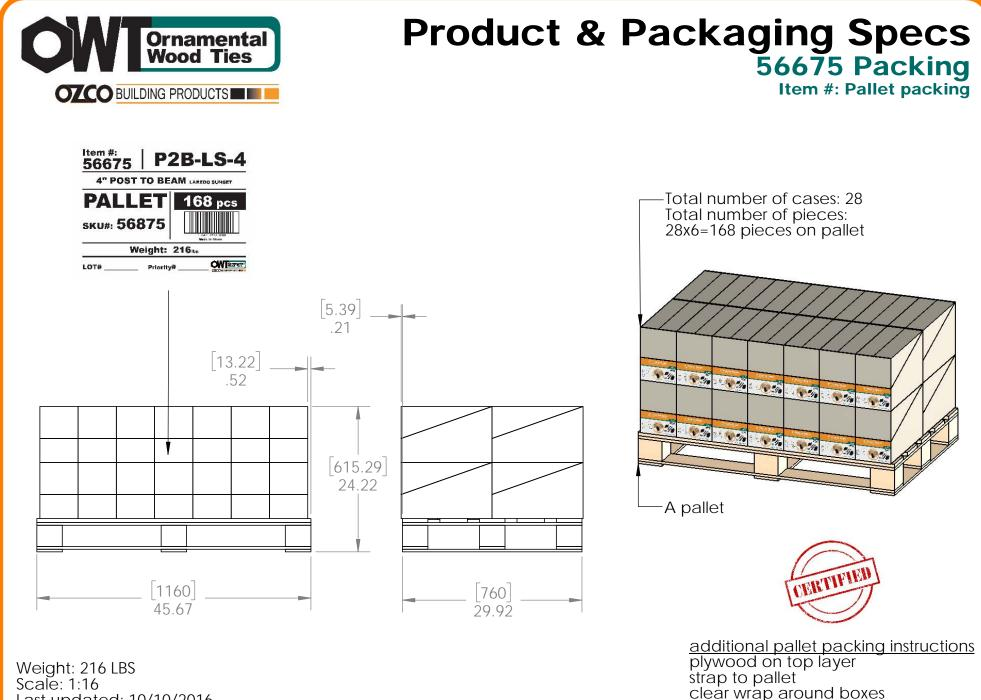
ITEM NO.	QTY.	PART NUMBER	DESCRIPTION
1	2	56675-11	Ledge, 4″ Post to Beam Laredo Sunset (P2B-LS-4)
2	2	56675-12	Plate, 4" Post to Beam Laredo Sunset (P2B-LS-4)
3	1	Box, 56675	Box, 56675
4	1	Insert, 56675	Insert, 56675
5	1	Box, 56675 Inner	Box, 56675 Inner
6	0.8	56621	1 1/2" Hex Cap Nut (HCN)
7	0.16	56625	OWT Timber Screw 1-3/4"
8	0.16	56627	OWT Timber Screw 3-3/4"

Weight: 2.60 LBS Scale: 1:6 Last updated: 10/10/2016

V2.00 - Installation Instructions, Specifications and Project Plans are effective 10/10/2016 . This information is updated periodically and should not be relied upon after 2 years from 10/10/2016 . Please visit OZCOBP.com to get current information.



Weight: 16.5 LBS Scale: 1:3 Last updated: 10/10/2016



Last updated: 10/10/2016

V2.00 - Installation Instructions, Specifications and Project Plans are effective 10/10/2016 . This information is updated periodically and should not be relied upon after 2 years from 10/10/2016 . Please visit OZCOBP.com to get current information.