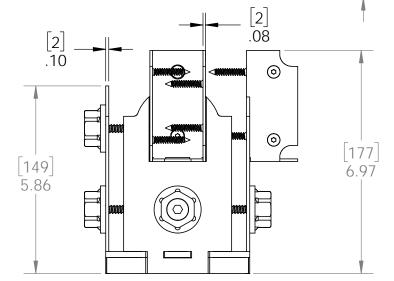
Product & Packaging Specs 4x4 Post Base with 2 Rail Saddles (4X4-TRS-LS)

Item #: 56630

[8] Ø.31 38 1.50 [10] Ø.38 114 70 2.75 🗆 4.50 🗆 \bigcirc 38 1.50

Ornamental Wood Ties

OTCO BUILDING PRODUCTS

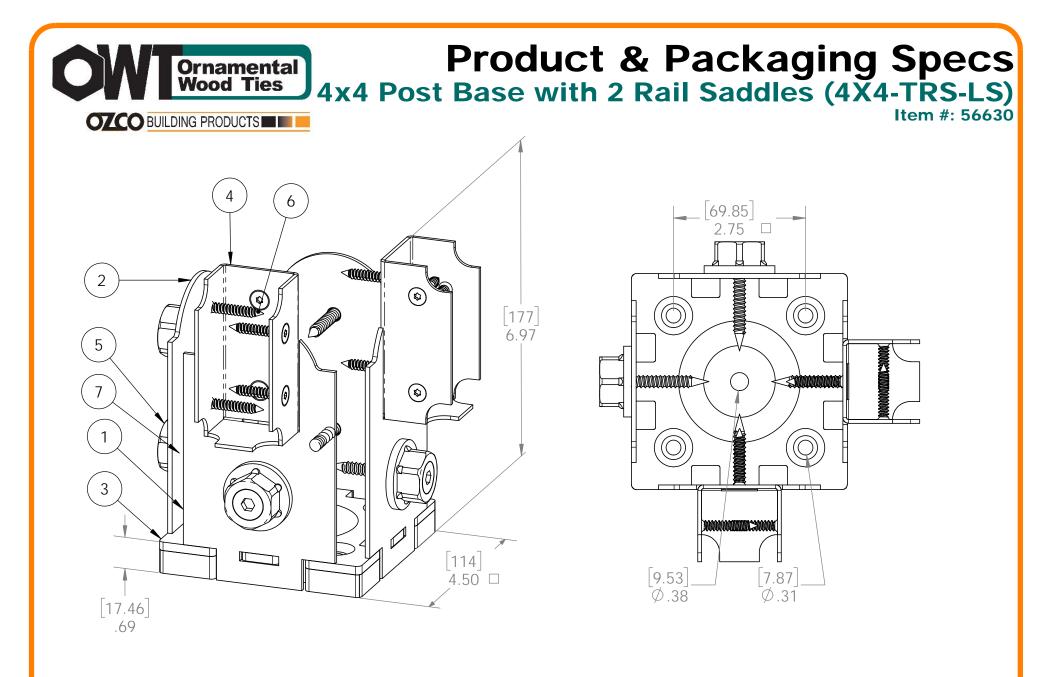


Weight: 4.02 LBS Scale: 1:2 Last updated: 10/10/2016

PART NUMBER ITEM QTY. DESCRIPTION NO Plate, 4x4 Rail 1 2 56630-11 Saddle Plate, 4x4 Side 2 2 56607-15 Compression Assembly, 4x4 3 1 56607-11 Stand Off Bracket, 2x4 Top 56641-12 4 2 Rail Saddle 1 1/2" Hex Cap Nut 5 56621 0.6 (HCN) Screw, #12x1.25 T25 12 80016 6 **OWT Timber Screw** 0.24 56625 7 1-3/4" 6 2

177 6.97 5 114 4.50 🗆 3

V2.00 - Installation Instructions, Specifications and Project Plans are effective 10/10/2016. This information is updated periodically and should not be relied upon after 2 years from 10/10/2016. Please visit OZCOBP.com to get current information.

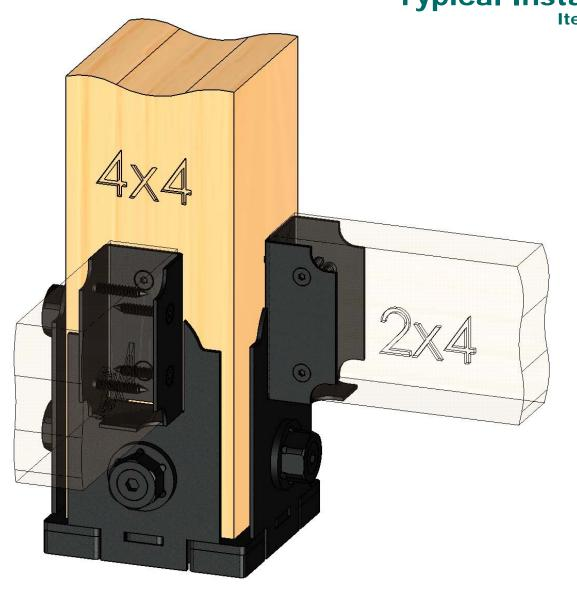


Weight: 4.02 LBS Scale: 1:2 Last updated: 10/10/2016

V2.00 - Installation Instructions, Specifications and Project Plans are effective 10/10/2016 . This information is updated periodically and should not be relied upon after 2 years from 10/10/2016 . Please visit OZCOBP.com to get current information.



Product & Packaging Specs Typical Installation Item #: 56630

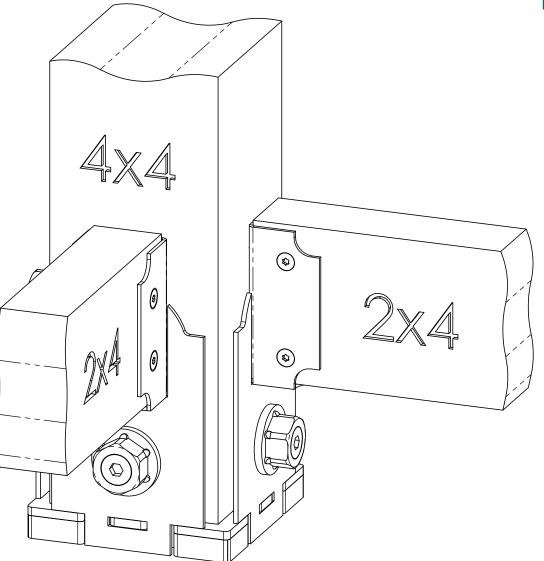


Weight: 11.10 LBS Scale: 1:2 Last updated: 10/10/2016

V2.00 - Installation Instructions, Specifications and Project Plans are effective 10/10/2016 . This information is updated periodically and should not be relied upon after 2 years from 10/10/2016 . Please visit OZCOBP.com to get current information.



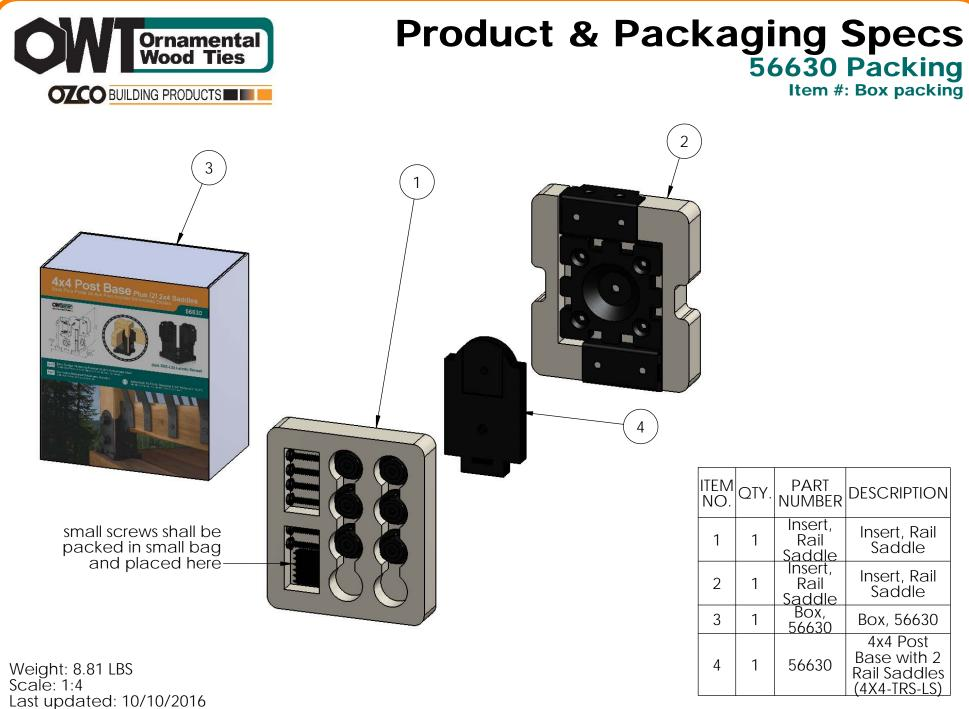
Product & Packaging Specs Typical Installation Item #: 56630



Weight: 11.10 LBS Scale: 1:2 Last updated: 10/10/2016

56630-10

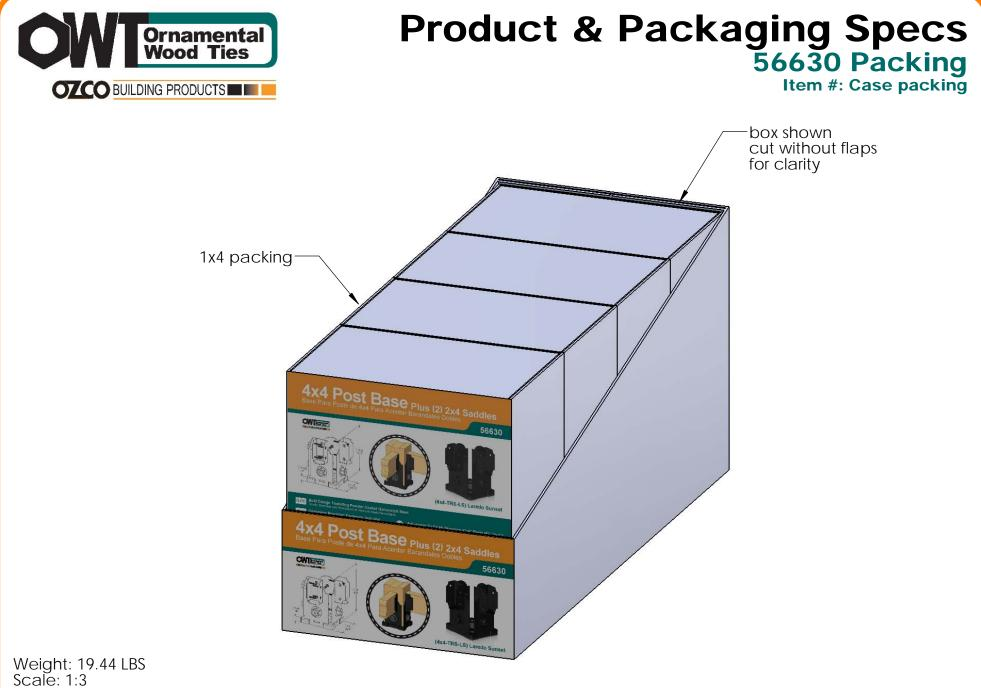
V2.00 - Installation Instructions, Specifications and Project Plans are effective 10/10/2016 . This information is updated periodically and should not be relied upon after 2 years from 10/10/2016 . Please visit OZCOBP.com to get current information.



item NO.	QTY.	PART NUMBER	DESCRIPTION
1	1	Insert, Rail Saddle	Insert, Rail Saddle
2	1	Insert, Rail Saddle	Insert, Rail Saddle
3	1	Box, 56630	Box, 56630
4	1	56630	4x4 Post Base with 2 Rail Saddles (4X4-TRS-LS)

56630-10

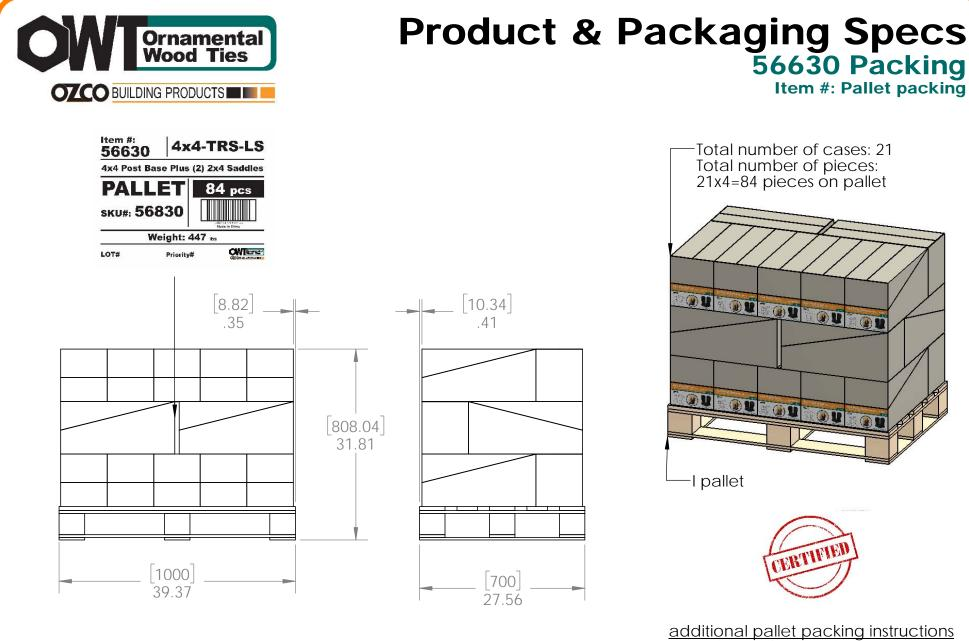
V2.00 - Installation Instructions, Specifications and Project Plans are effective 10/10/2016 . This information is updated periodically and should not be relied upon after 2 years from 10/10/2016 . Please visit OZCOBP.com to get current information.



Scale: 1:3 Last updated: 10/10/2016

56630-10

V2.00 - Installation Instructions, Specifications and Project Plans are effective 10/10/2016 . This information is updated periodically and should not be relied upon after 2 years from 10/10/2016 . Please visit OZCOBP.com to get current information. 21



- plywood on top layer strap to pallet
- clear wrap around boxes

V2.00 - Installation Instructions, Specifications and Project Plans are effective 10/10/2016 . This information is updated periodically and should not be relied upon after 2 years from 10/10/2016 . Please visit OZCOBP.com to get current information.

Weight: 447 LBS Scale: 1:16 Last updated: 10/10/2016